BUILDING AN ONLINE VICTIM ASSISTANCE ACADEMY





Vermont's Experience with Help from OVC TTAC





Temperature Check

- 1) How many of you have a Victim Assistance Academy in your state?
- 2) How many have developed the Academy online?
- 3) How many folks are looking to do something like this?



THE VERMONT VICTIM ASSISTANCE ACADEMY STRIVES TO:

- Create a **safe space for learning** that provides a solid foundation of the vital information that every victim service professional needs.
- Be **sensitive** to the experiences of **crime victims and responsible parties**.
- Illuminate ways that make the system more inviting for everyone regardless of their gender, sex, gender identity, sex characteristics, sexual orientation, race ethnicity, religion, age disability, geographic location, national origin, immigration or citizenship status, socioeconomic circumstance, medical condition or status or other factors.
- Guide learners through the <u>Victim</u> Justice Continuum in Vermont.
- Build peer relationships and professional development.



VERMONT VIRTUAL



Planning to Accomplishment

- Identify Topics
- Create Schedule(s)
 - One External
 - One Internal
- Tips Guide for Subject Matter Experts for Online Presentations
- Identify (and learn, gulp!) Online Platform(s)
- Identify and Recruit Subject Matter Experts
- Register Learners Assess Needs
- It's Showtime!
- Evaluate



Vermont's Virtual Victim Assistance Academy Topics for a Basic Advocacy Training Session I

Day One 9-3:30

- Assignment of Cases Breakout Rooms
- Overview Criminal Justice System
- Types of Advocates Community Based vs. State Based
- Self Care
- Victim Notification and DOC
- Data on types of Crime in Vermont

Day Two 9-:3:30

- Victim Rights Vermont Laws
- Victim Impact Statement
- Emerging Issues Policy
- Civil Rights
- Ethics
- Victims Compensation
- Restitution
- Resources for Victims 211; Language Line; Legal Services; Resource Directory



Day Three 9:00-12:30

- Trauma and Resiliency with Gender Inclusivity
- Groups Share Where and how did the system help your survivor
- A Survivor shares her experience

Recruit Subject Matter Experts











The Guide for Subject Matter Experts (SMEs)

Provide Tips for Online Instruction
 Lay out expectations for presentations
 Introduce to learning platform(s)



Virtual Learning Model Principles

Six Principles of Adult Learning

- 1. Immediacy
- 2. Respect
- 3. Relevance
- 4. Safety
- 5. Engagement and
- 6. Inclusion







RASE COURSE DESIGN MODEL

R: Resources:

Technology based multi-media content.

A: Activity

Create activities using technology.

S: Support

Open many channels of communication and be responsive.

E: Evaluation

Find out how people felt about the training via survey.

A revised version of this information about the RASE with extensive additions has been published in a journal and a summary published in a conference paper: •Churchill, D., King, M, & Fox, B. (2013). Learning design for science education in the 21st century. *Journal of the Institute for Educational Research, 45* (2), 404-421. •Churchill, D., King, M., Webster, B., & Fox, B. (2013). Integrating learning design, interactivity, and technology. In H. Carter, M. Gosper, J. Hedberg (Eds.), *Electric Dreams. Proceedings ACILITE 2013 Sydney.* (pp. 139-143). Retrieved 15 August 2017 from http://www.ascilite.org/conferences/sydney13/program/papers/Churchill.pdf

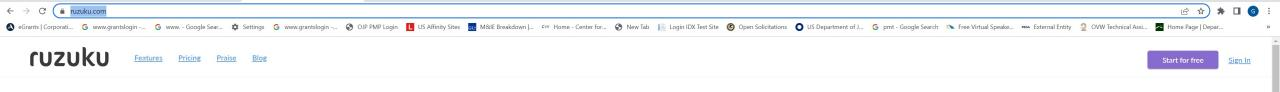


resources · activity · support · evaluation



Find the Platform that's Right for You!





Ruzuku.com

Teach amazing courses people will 💙

Everything you need to connect with your audience, create inspiring content, and change the world.



Ruzuku has made my life so much easier and has helped me to help more women. Ruzuku has taken so much of the stress and effort out of running my program. I am very happy! I love the look and feel of my course — you all did a great job!

Amy Medling Uses Ruzuku to help women take control of their PCOS at pcosdiva.com

Try a pre-built course, or design your own...





Academy.CCVS.Vermont.gov




Your gateway to training and technical assistance for victim service providers and allied professionals who serve crime victims.





And how OVC TTAC has responded:





Accessing a full range of TTA to meet a variety of challenges Blended online learning Learning communities & collaboratives



Working with all subrecipients or a subset






- Customized TTA provided to an individual subrecipient agency
- Customized TTA provided to all subrecipients or a specific group of subrecipients



Customized TTA provided to an individual subrecipient agency:







Timekeeping

Timely and accurate reporting

Cost allocation

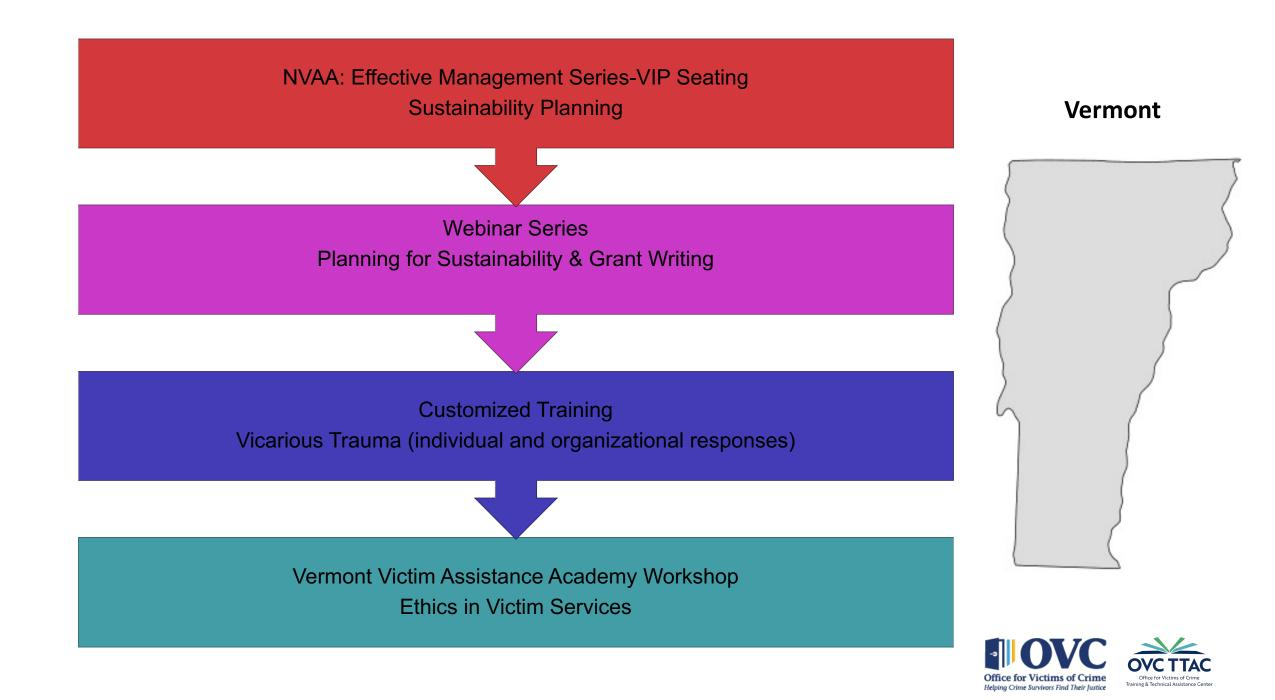


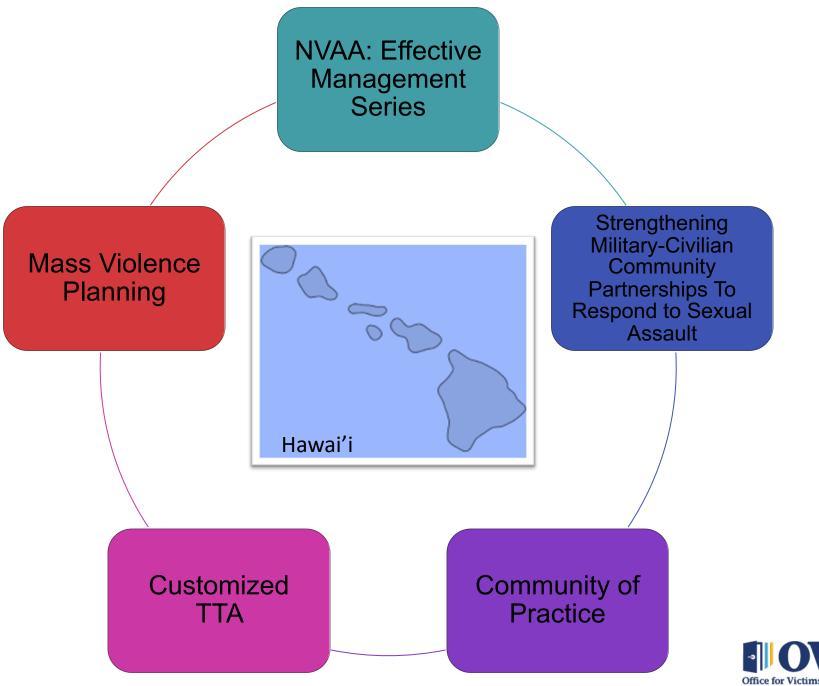
Technical Assistance



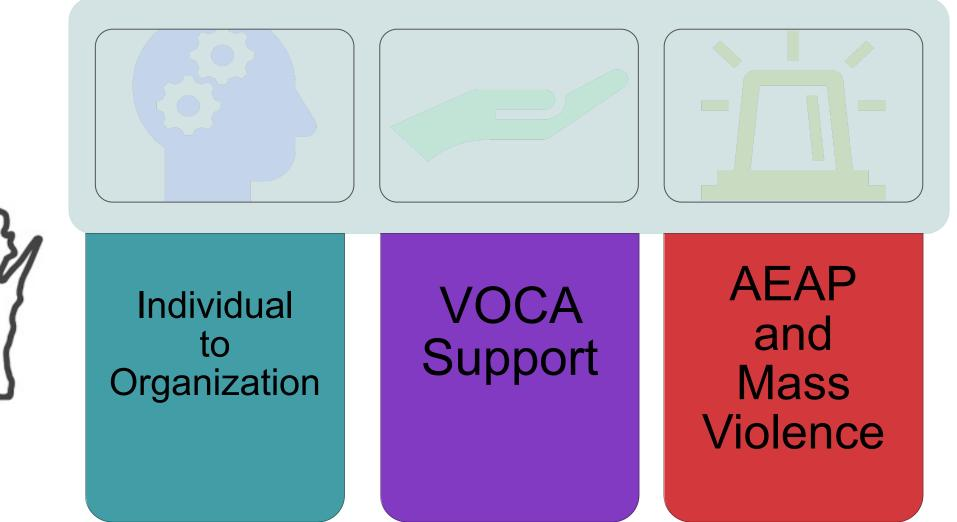
- Work with agency board to engage them in the work
- Train additional staff, board, and stakeholders
- Facilitate sustainability assessment
- Assist in identifying priorities and developing sustainability plan
- Assist with building capacity in an agency's priority domain/s













Wisconsin

A few caveats:

A partner, never a substitute

Principles, best practices, concepts

OVC review



NATIONAL VICTIM Assistance Academy

www.ovcttac.gov/nvaa

Blended Learning Approach: The training is delivered using a blended learning approach—a combination of highly interactive, self-paced training and collaborative, facilitated webinars.

Length of Training: 3 weeks, with a weekly webinar session that lasts 75 minutes supplemented by readings and resources, homework, discussion forum.

Space is Limited to 100 participants BUT VOCA SAAs can request priority seating for subrecipients: We limit the number of participants for NVAA trainings to 100 to ensure quality instructor-participant interaction.



Web-Based Training

New Board Member Orientation for Victim Service Organizations





Downloadable Training Materials

ETHICS IN VICTIM SERVICES

ABOUT THIS CURRICULUM TRAINING MODULES PRESENTER'S TOOLBOX FAQs/HELP SITE MAP **OTHER RESOURCES** Welcome to the Office for Victims of Crime (OVC) TTAC's download Training National Victim Assistance Academy center for Ethics in Victim Services, training designed to explore common Online Training OVC Products ethical conflicts and how to apply ethical standards and decisionmaking to resolve them. Use Networking this download center to gather all the Expert Q&A materials you'll need to conduct the Consultant Learning Community training. But where do you start? Online Directory of Crime Victim Services Prepare for the training by reading About This Curriculum, where you'll learn about Ethics in Victim Services, your target audience, and instructor requirements. You'll CONTACTS also learn how to navigate the download center and find tips on getting ready. This Calendar of Crime Victim section is a must for newcomers to the Ethics in Victim Services site. Assistance-Related Jump to Training Modules to review and download each module's offerings. This EVENTS .

Jump to <u>Training Modules</u> to review and download each module's offerings. This section is especially helpful to those who want to tailor the training to their advocates' needs.

Office for Victims of Crime

Helping Crime Survivors Find Their Justice



Trainer Job Aids

Detailed Design Document (PDF, 221 KB)

Includes time requirements, detailed content outlines and notes, and resources for each learning objective within the module. Activities to help achieve the objectives are presented in detail.

Here is an example of a completed Detailed Design Document. (PDF, 295 KB)

- Instructional Design Checklist for the Development of Face-To-Face OVC-Funded Training (PDF, 228 KB)
 Lists the essential components of effective training to meet the OVC Design Standards.
- Instructional Design Checklist for the Development of Online OVC-Funded Training (PDF, 197 KB) Lists the essential components of effective training to meet the OVC Design Standards.
- Best Practices for Blended Online Trainings (PDF, 631 KB)
 Outlines steps and best practices to develop and implement blended online training.
- Best Practices for Self-Paced Online Trainings (PDF, 1.1 MB)
 Outlines steps and best practices to develop and implement online training.



- Barrier-Free Intake
- Capacity Building
- Confidentiality
- Culturally Responsive
 Victim Services
- Multidisciplinary Teams
- Social Media and Reaching Audiences Effectively
- Trauma-Informed Supervision





A Reminder:

MYVOCA Resources-www.ovcttac.gov/myvocaresources

MYVOCA RESOURCES





Welcome to MyVOCA Resources, a dedicated section of the OVC TTAC website for VOCA administrators and other staff of State Administering Agencies. This one-stop site offers direct access to all of the OVC resources created to help you administer crime victim compensation and respond better to the needs of VOCA subgrantees in your state.

The Monitoring Toolkit includes consolidated information, convenient links, and customizable templates to help states build their capacity to monitor subrecipients effectively, from planning and risk assessment to conducting desk reviews and onsite visits.



OVC TTAC Capacity-Building TTA Opportunities -Next Steps





OK Teams! Let's think about a 2-Day Advanced Academy

Based on what you are hearing in your state:

- 1. What are some of the topics that you feel would be important to cover?
- 2. What would be the learning objectives of the lessons?
- 3. What would the agenda look like?
- 4. How would you identify the subject matter experts?

BUILDING AN ONLINE VICTIM ASSISTANCE ACADEMY

Kathleen Demro OVC TTAC kdemro@ovcttac.org

Gene Nelson Vermont Center for Crime Victim Services gene.nelson@ccvs.Vermont.gov



Vermont's Experience with Help from OVC TTAC

